











Step into the creative world of "Paint it Black," where the drama of the color black takes center stage. It's not just about the dark side - we are turning the field into our canvas, celebrating the intriguing mix of beauty, intelligence, and glamour that the color black can bring.

Musical score crafted by composers Shawn Pityk and Josh Powell, this program was originally commissioned by the Brookland HS Band. The music seamlessly weaves the iconic Rolling Stones hit "Paint it Black" into a creative playable score for your band. Scott Koter and Rosie Queen have designed this epic show and are ready to transform your field into a masterpiece!

Picture this: a field bursting with vibrant hues that slowly morph into a paint party extravaganza. By the grand finale, we're playfully painting the entire field black. Get ready to join the fun - let's "Paint It Black"!

FANNIN MUSICAL PRODUCTIONS

@FANNINPRODUCTIONS

Inspiration

RESEARCH & BRAINSTORMING














IMAGERY

- Paint splotches
- Paint streaks
- Paint brushes
- Artist easel
- Large paint cans
- Blank canvas








SET CONCEPTS 1

ANY OF THIS CAN BE ADJUSTED TO SUIT YOUR NEEDS, SIZE AND BUDGET



Star re how in full colorful paint
We can reside line prints with these same patterns

PROPS CAN BE DOUBLE SIDED

CONTACT ROSIEQUEEN@MAC.COM IF YOU ARE INTERESTED IN PLACING AN ORDER







SET CONCEPTS 2

ANY OF THIS CAN BE ADJUSTED TO SUIT YOUR NEEDS, SIZE AND BUDGET



ULL &LACK-- VERSION 2

Flip the props from FULL COLOR to ALL BLACK by the end of the show We can be attended to the show the same patterns.

PROP FRAMES CAN BE DOUBLE SIDED

CONTACT ROSIEQUEEN@MAC.COM IF YOU ARE INTERESTED IN PLACING AN ORDER







FABRIC PIECES

ANY OF THIS CAN BE ADJUSTED TO SUIT YOUR NEEDS, SIZE AND BUDGET

Dancer Fabric Prints



Color Guard/Dancers could dance with large pieces of fabric that are double sided-like a flash glove. You can highlight the area of the field you want to focus on by using the colored side.

Decrease focus by using the black side facing forward.

CONTACT ROSIEQUEEN@MAC.COM IF YOU ARE INTERESTED IN PLACING AN ORDER








Color Guard Costume

BAND TOP OPTION INCLUDED




Colorful paint splotches work up the leg into the black slimming paint strokes.

Half skirt is available the leg.

Band mbers could purchas m top.

of these costume decails can be modified to fit your budget & specific needs.

Hair & Make up inspiration



CONTACT ROSIE QUEEN TO ORDER COSTUMES ROSIEQUEEN@MAC.COM



ALLBLACK GE MOMENT #1



Looking for that WOW--GE Moment during the show? You have options! Choose Option 1 or Option 2

OPTION 1-- FABRIC PULLOVER

Use a large scale piece of black fabric.

Could be pulled over band and held down while they play. Sheet black fabric would work well too.

Or it could be a large piece of fabric that just gets ran over top of the band and brought to the back of the field, like a traditional pullover.





IDEAS FOR DRILL WRITER:

This will all depend on your personnel.

PART 1: Colorful

M 1-13 (A to B) -Intro brass duet, perhaps they are covered with colored fabric. And/or, a guard soloist or duet is covered with colored fabric.
Or...

- A single paint brush person could be focused in the intro (duet could work too).
- Paint can(s) integration with wind soloists on/hear one or two depending on how many you use?
- This builds intensity to opening hit at M 18

C to E- Big maestoso "hello" felt in "half-time". All on flag to show fabric E to End - Some guard could transition to a weapon or paint brush. Rest of the guard stays on the same colored flag.

- Brass vs. WW section features warrant two guard voices
- There are several trades and halt/playground moments too

PART 2: Ballad-like but not typical. Has some technical surprises.

M 1-4 - Can be doubletime to set up halted moment at A

A to B - Dark, full winds halted moment; facing away from the dience per aps?

- Winds in pods/tight groups with negative space: The transfer window the ang with paint brushes, sabers or something softer looking.
- You do not need to use all of the guard h

B to E - Faster in ¾ waltz time. Feature of the polonial with WW accompaniment

- Defifitely a duality in feet to ne vs. the bear ched a slow one or fast three
- Could be another place for any brun it not up in earlier in the piece.
 - Or you continue the day by sided whric for color guard during this section. Using colored side to the focus.

E to F - Feel changes containing in the recommendation of the reco

- More visual meaning guard remains in two voices to start with the weapon/brush voice transitioning to flag fabric for the impact at Letter F.
 - Could also work our way to long T-pole flags if those are used.

M 51-54 - Interesting triplet event in wind soloist vs. "stop time" in the winds; strong choreography opportunities.

• Those not playing can book it into letter F for velocity.

F to H - F starts big and intense building to even more at Letter G.

- This section should be halted or moved in a slow/half-time marching approach for band.
- All guard could be on long "T-poles" or double swing flags here.

H to End - typical slow, fade ending with single AND double-time marching opportunity. Could definitely see a large black fabric gag working at the end with the entire band under the fabric by the last note